

Models F1 Series Standard Response **Sprinklers**

Model F156 Sprinkler Types

Standard Upright Standard Pendent Conventional Vertical Sidewall Horizontal Sidewall

Model F156 Recessed Sprinkler Types

Pendent/F1/F2/FP Horizontal Sidewall

Model F142, F1XLH & F128 Sprinkler Types

Standard Upright Standard Pendent

Model F142, F1XLH & F128 Recessed Sprinkler **Types**

Pendent/F1/F2/FP

Approval Organizations

- 1. Underwriters Laboratories Inc. and certified for Canada (cULus)
- 2. Factory Mutual Approvals (FM)
- 3. Loss Prevention Council (LPCB, UK)
- 4. VdS Schadenverhütung GmbH
- 5. EC Certificate: 0786-CPD-40237 (RA1314)
 - 0786-CPD-40253 (RA1325) 0786-CPD-40254 (RA1375)

UL Listing Category

Sprinklers, Automatic & Open (VNIV)

Product Description

The F156, F142, F1XLH & F128 Series Glass Bulb Sprinkler combines the durability of a standard sprinkler with the attractive low profile of a decorative sprinkler. Whether installed on exposed piping or in an office ceiling, it is functional and attractive.

Beautifully versatile is the description for the Reliable Models F156, F142, F1XLH & F128 Series Recessed glass bulb sprinkler. Recessing the F156, F142, F1XLH & F128 Series enhances its already low profile decorative appearance, and facilitates a rapid and perfect installation.

The recessed escutcheon of the Models F156, F142, F1XLH & F128 are highly adjustable. The two piece construction makes field installation a very easy and rapid task. This also allows ceiling panels to later be removed without shutting down the fire protection system, thus facilitating maintenance of above ceiling services.







Bulletin 013 December 202

Upright







Vertical Sidewall

Recessed Pendent/F1/F2







Horizontal Sidewall

XLH Pendent

Recessed Pendent/FP



XLH Recessed Pendent FP

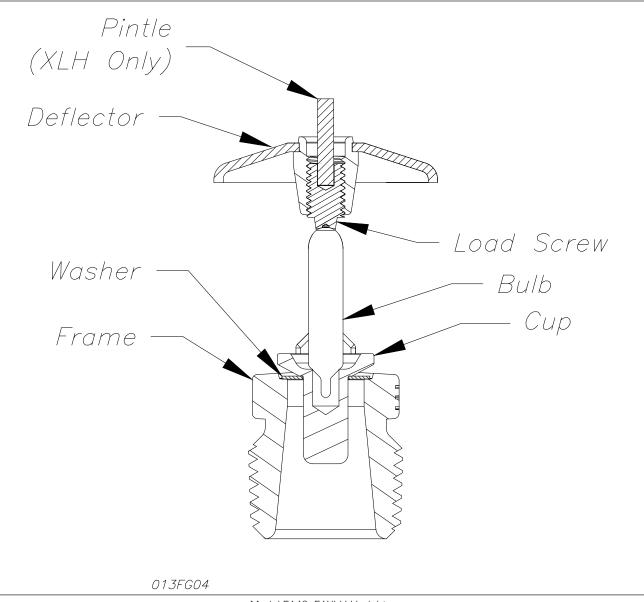
The F156, F142, F1XLH & F128 Series Automatic Sprinkler utilizes a 5.0 mm frangible glass bulb. The glass bulb consists of an accurately controlled amount of special fluid hermetically sealed inside a precisely manufactured glass capsule. This glass bulb is specially constructed to provide fast thermal response.

XLH Recessed

Pendent F1/F2

At normal temperatures, the glass bulb contains the fluid in both the liquid phase and in the vapor phase. The vapor phase can be seen as a small bubble. As heat is applied, the liquid expands forcing the bubble smaller and smaller as the liquid pressure increases. Continued heating forces the liquid to push out against the bulb, causing the glass to shatter, opening the waterway and allowing the deflector to distribute the discharging water.

The F156, F142, F1XLH & F128 Series Sprinkler temperature rating is identified by the color of the glass bulb capsule as well as frame color where applicable.



Model F142, F1XLH Upright

Technical data:

Models	Nominal K-Factor	Response	Thread Size	Max. Working Pressure	Min. Working Pressure	Temperature Rating	Finish
F156	5.6 (80 Metric)			250 PSI*			
F142 F1XLH	4.2 (60 Metric)	Standard	½" NPT (R½)	175 PSI	7 PSI	See "Temperature Ratings" Table	See "Finish Table"
F128	2.8 (40 Metric)					5	

Material D	ata:					
Frame	Deflector	Load Screw	Pintle	Cup	Washer	Bulb
DZR Brass QM Brass	CDA Alloy 260, CDA Alloy 220 or CDA Alloy 510	CDA Alloy 360 or CDA Alloy 544	CDA Alloy 360 or CDA Alloy 544	CDA Alloy 651 or CDA Alloy 693	Nickel Alloy 440 or Alloy 360 coated with PTFE Adhesive Tape	Glass

*Note: Model F156 upright, pendent, and recessed pendent sprinklers (SIN RA1325 and RA1314) are cULus Listed for 250 psi (17 bar).

Model F156, Upright, Pendent & Conventional Sprinklers Model F142, F1XLH & F128 Upright & Pendent Sprinklers

Installation Wrench: Model W2 Sprinkler Wrench Installation Data:

Nominal Thread Nominal K-Facto		K-Factor	Sprinkler	Approval	Sprinkler Identification Number (SIN)		
Orifice	e Size US Metric Height		Organization	Upright	Pendent		
Standard-Upright (SSU) and pendent Deflectors Marked to Indicate Position							
½" (15mm) (1)	1⁄2" NPT (R1⁄2)	5.6	80	2.25" (57mm)	1, 2, 3, 4, 5	RA1325 ⁽²⁾⁽³⁾⁽⁵⁾⁽⁶⁾	RA1314 ⁽²⁾⁽³⁾⁽⁵⁾⁽⁶⁾
⁷ / ₁₆ " (10mm)	1/2" NPT (R1/2)	4.2	60	2.25" (57mm)	1	RA1323 ⁽²⁾⁽⁶⁾	RA1313 ⁽⁶⁾
³ / ₈ " (10mm)	1/2" NPT (R1/2)	2.8	40	2.25" (57mm)	1	RA1321 ⁽²⁾⁽⁶⁾	RA1311 ⁽⁶⁾
	Conventional-Install in Upright or Pendent Position						
15mm (1)	1⁄2" NPT (R1⁄2)	5.6	80	57mm	3, 4, 5	RA13	375 ⁽⁵⁾

⁽¹⁾ Refer to Bulletin 024 for Special Response Sprinklers (F1S5-56)

⁽²⁾ cULus Listed corrosion resistant (Polyester coated) sprinkler.

⁽³⁾ Polyester coated FM Approved sprinkler.

(4) ____

⁽⁵⁾ Polyester coated LPCB & VdS approved sprinkler RA1325, RA1314 & RA1375.

⁽⁶⁾ Electroless Nickel PTFE Plated - UL listed Corrosion Resistant







Pendent

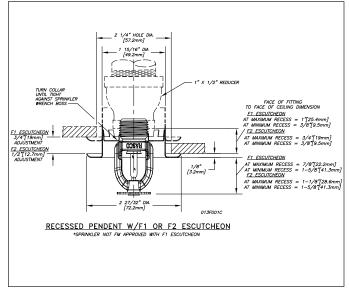
Conventional

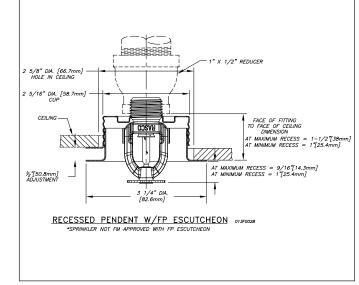
Model F156, F142, F1XLH & F128 Recessed Pendent Sprinklers⁽¹⁾ Installation Wrench: Model W4 Sprinkler Wrench Installation Data:

Nominal	Thread	Nominal K-Factor		Nominal K-Factor		Sprinkler	Sprinkler Identification Number
Orifice	Size	US	Metric	Height	(SIN)		
½" (15mm)	1⁄2" NPT (R1⁄2)	5.6	80	2.25" (57mm)	RA1314 ⁽²⁾		
⁷ / ₁₆ " (10mm)	1/2" NPT (R1/2)	4.2	60	2.25" (57mm)	RA1313 ⁽²⁾		
³ / ₈ " (10mm)	1/2" NPT (R1/2)	2.8	40	2.25" (57mm)	RA1311 ⁽²⁾		

⁽¹⁾ Refer to escutcheon data table for approvals & dimensions

⁽²⁾ Electroless Nickel PTFE Plated - cULus listed Corrosion Resistant





Model F156, F142, F1XLH & F128 F1 or F2

Model F156, F142, F1XLH & F128 FP

Approval Type: Light Hazard Occupancy

U.S. Patent No. 6,374,920

Sprinkler Type	Deflector to Ceiling Distance (Min Max.)
Upright	4" (102mm) - 12" (305mm)
Pendent	4" (102mm) - 12" (305mm)

Installation Data:



Vertical Sidewall

Nominal		Nominal K Fa		Sprinkler	Approval (1)	Sprinkler	
Orifice	Thread Size	US	Metric	Height	Organizations	Identification Numbers (SIN)	
½" (15mm)	1⁄2" NPT (R1⁄2)	5.6	80	2.25" (57mm)	1, 2, 3	RA1385 ⁽¹⁾⁽²⁾⁽³⁾⁽⁴⁾	

⁽¹⁾ LPC Approval is pendent only, 57°C through 141°C ratings.

⁽²⁾ cULus Listed corrosion resistant (Polyester coated) sprinkler.

⁽³⁾ cULus Listed & FM Approved corrosion resistant for lead, wax and wax over lead.

⁽⁴⁾ Electroless Nickel PTFE Plated - cULus listed Corrosion Resistant

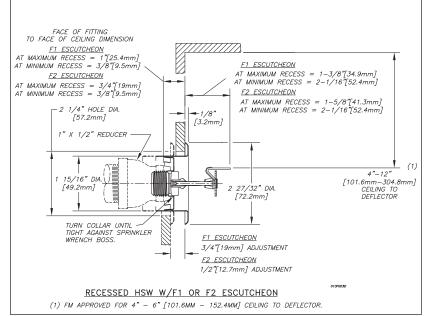
Model F156 Horizontal Sidewall Sprinkler

Deflector: HSW

Installation Wrench: Model W2 Sprinkler Wrench



Horizontal Sidewall



Note: For Recessed HSW Sprinklers use installation wrench W4. FM and cULus permits use with F1 or F2 escutcheons for "Light Hazard" only.

Installation Data: Horizontal Sidewall

Nominal Orifice	Thread Size	Nominal K Factor		Height		Approval O	rganizations	Sprinkler Identification
Nominal Ornice	Thread Size	US	Metric		Light Hazard	Ordinary Hazard	Numbers (SIN)	
½" (15mm)	1/2" NPT (R1/2)	5.6	80	2.63" (67mm)	1, 2	1	RA1335 ⁽¹⁾⁽²⁾⁽³⁾⁽⁴⁾	

⁽¹⁾ cULus Listed corrosion resistant (Polyester coated) sprinkler.

⁽²⁾ cULus Listed & FM Approved corrosion resistant for lead, wax and wax over lead.

⁽³⁾ Polyester coated FM approved sprinkler.

(4) Electroless Nickel PTFE Plated - cULus listed Corrosion Resistant

Application

Model F156, F142, F1XLH, F128 & Model F156, F142, F1XLH & F128 Recessed sprinklers are used in fixed fire protection systems: Wet, Dry, Deluge or Preaction. Care must exercised that the orifice size, temperature rating, deflector style and sprinkler type are in accordance with the latest published standards of the National Fire Protection Association or the approving Authority Having Jurisdiction Installation.

Installation

Model F156, F142, F1XLH & F128 Series sprinklers are standard response sprinklers intended for installation as specified in NFPA 13. They must also be installed with the Model W2 Sprinkler Wrench specifically designed by Reliable for use with these sprinklers.

The Model F156, F142, F1XLH & F128 Recessed Sprinklers are to be installed with a maximum recess of ³/₄ inch (19mm). The Model F1, F2, and FP Escutcheon illustrated are the only recessed escutcheon to be used with the Model F156, F142, F1XLH & F128 Recessed Sprinklers. The use of any other recessed escutcheon will void all approvals and negate all warranties. When installing Model F156, F142, F1XLH & F128 Recessed Sprinklers use the Model W4 Sprinkler Wrench. Any other type of wrench may damage these sprinklers.

Note: A leak tight $\frac{1}{2}$ " NPT (R $\frac{1}{2}$) sprinkler joint can be obtained with a torque of 8 - 18 ft-lbs (11 - 24 N-m). Do not tighten sprinklers over maximum recommended torque. It may cause leakage or impairment of the sprinklers.

Glass bulb sprinklers have orange covers to protect the bulb during the installation process. REMOVE THIS PRO-TECTION ONLY AFTER THE SYSTEM HAS BEEN HYDRO-STATICALLY TESTED AND, WHEN APPLICABLE, THE ES-CUTCHEONS HAVE BEEN INSTALLED. RASCO wrenches are designed to install sprinklers when covers are in place.

Ordering Information

Specify:

- 1. Sprinkler Model
- 2. Sprinkler Type
- 3. Nominal K-Factor
- 4. Temperature Rating
- 5. Sprinkler Finish
- 6. Thread Type: [1/2" NPT] [ISO 7-1R1/2]
- 7. Escutcheon Finish (where applicable)

Note: When Models F156, F142, F1XLH & F128 Recessed Sprinklers are ordered, the sprinklers and escutcheons are packaged separately.

Maintenance

The Model F156, F142, F1XLH & Model F156, F142, F1X-LH & F128 Recessed Sprinklers should be inspected and the sprinkler system maintained in accordance with NFPA 25. Do not clean sprinklers with soap and water, ammonia or any other cleaning fluid. Replace any sprinkler which has been painted (other than factory applied) or damaged in any way. A stock of spare sprinklers should be maintained to allow quick replacement of damaged or operated sprinklers. Prior to installation, sprinklers should be maintained in the original cartons and packaging until used to minimize the potential for damage to sprinklers that would cause improper operation or non-operation.

Temperature Ratings

Classification	Sprii Tempe	nkler erature	Max. Ambient	Bulb Color
	°C	°F	Temp.	Color
Ordinary	57	135	100°F (38°C)	Orange
Ordinary	68	155	100°F (38°C)	Red
Intermediate	79	175	150°F (66°C)	Yellow
Intermediate	93	200	150°F (66°C)	Green
High ⁽¹⁾	141	286	225°F (107°C)	Blue
Extra High(1)	182	360	300°F (149°C)	Mauve
Ultra High (1) (2)	260	500	475°F (246°C)	Black

⁽¹⁾ Not available for recessed Sprinklers.

⁽²⁾ cULus listed for SIN RA1325 and RA1314 only.

Maximum Working Pressure

175 psi (12 bar)

SIN RA1325 & RA1314 cULus listed for 250 psi (17 bar) 100% Factory tested hydrostatically to 500 psi (34.5 bar)

Finish⁽¹⁾

Standard	Finishes
Sprinkler	Escutcheon
Bronze	Brass
Chrome	Chrome
Polyester Coated (6)(7)(9)	White Painted
Special Applic	ation Finishes
Sprinkler	Escutcheon
Electroless Nickel PTFE ⁽³⁾⁽¹⁰⁾⁽¹¹⁾	Electroless Nickel PTFE
Bright Brass ⁽²⁾	Bright Brass
Black Paint ⁽³⁾⁽⁹⁾	Black Paint
Off White ⁽³⁾⁽⁹⁾	Off White
Chrome Dull	Chrome Dull
Lead Plated ⁽³⁾⁽⁴⁾⁽⁸⁾	
Wax Coated ⁽³⁾⁽⁴⁾⁽⁵⁾⁽⁸⁾	
Wax Over Lead ⁽³⁾⁽⁴⁾⁽⁵⁾⁽⁸⁾	

⁽¹⁾ Other colors and finishes are available on special order. Consult factory for details. Custom color painted sprinklers may not retain their UL Corrosion resistance listing.

- (2) 200°F (93°C) maximum.
- ⁽³⁾ UL and ULC listed only.
- (4) 155°F to 200°F (68°C to 93°C) ratings only.
- ⁽⁵⁾ 286°F (141°C) sprinklers may be coated for ambient conditions not exceeding 150°F (66°C).
- ⁽⁶⁾ cULus listed "corrosion resistant" applies to SIN Number RA1325 (Upright) RA1323 (upright), RA1321(Upright), RA1335 (HSW), RA1385(VSW) and RA1314 (Pendent) in standard black or white. Corrosion resistance in other polyester colors is available upon request.
- ⁽⁷⁾ FM Approved finish as "Polyester Coated" applies to SIN number RA1314, RA1335 & RA1325 in standard black or white.
- ⁽⁸⁾ FM Approved finish applies only to SIN number RA1335 & RA1385.
- ⁽⁹⁾ LPCB and VdS Approved finish applies only to RA1325, RA1314 and RA1375.
- ⁽¹⁰⁾ cULus Listed Corrosion Resistant for to SIN RA1325 ,RA1314 ,RA1323, RA1313 ,RA1321, RA1311, RA1385 and RA1335.
- ⁽¹¹⁾ FM Approved Corrosion Resistant for SIN RA1314, RA1325, RA1335, and RA1385.

Reliable...For Complete Protection

Reliable offers a wide selection of sprinkler components. Following are some of the many precision-made Reliable products that guard life and property from fire around the clock.

- Automatic sprinklers
- Flush automatic sprinklers
- Recessed automatic sprinklers
- Concealed automatic sprinklers
- Adjustable automatic sprinklers
- Dry automatic sprinklers
- Intermediate level sprinklers
- Open sprinklers
- Spray nozzles
- Alarm valves
- Retarding chambers
- Dry pipe valves
- Accelerators for dry pipe valves
- Mechanical sprinkler alarms
- Electrical sprinkler alarm switches
- Water flow detectors

- Deluge valves
- Detector check valves
- Check valves
- Electrical system
- Sprinkler emergency cabinets
- Sprinkler wrenches
- Sprinkler escutcheons and guards
- Inspectors test connections
- Sight drains
- Ball drips and drum drips
- Control valve seals
- Air maintenance devices
- Air compressors
- Pressure gauges
- Identification signs
- Fire department connection

The equipment presented in this bulletin is to be installed in accordance with the latest published Standards of the National Fire Protection Association, Factory Mutual Research Corporation, or other similar organizations and also with the provisions of governmental codes or ordinances whenever applicable. Products manufactured and distributed by Reliable have been protecting life and property for over 100 years.

Manufactured by



Reliable Automatic Sprinkler Co., Inc.

(800) 431-1588 (800) 848-6051 (914) 829-2042 www.reliablesprinkler.com Sales Offices Sales Fax Corporate Offices Internet Address



Revision lines indicate updated or new data. EG. Printed in U.S.A. 12/21 P/N 9999970299