Reliable

Model G5 Series Sprinklers

Standard Spray, Flat Concealed Pendent

Available with Gasketed Cover Plate

Features

- Standard Coverage, Concealed Pendent (K2.8, 4.2, 5.6, & 8.0 [40, 60, 80, & 115 metric])
- Flat concealed cover plate available in a variety of finishes.
- Available with Stainless Steel Clad cover plate (see Table I).
- 3/4-inch (19 mm) cover plate adjustment.
- Cover plate available with optional gasket.

Product Description

Model G5 series sprinklers are standard coverage, flat plate concealed sprinklers designed for installation in accordance with NFPA 13 and FM Global Property Loss Prevention Data Sheets. All Model G5 series sprinklers use a fusible-link operating element.

The sprinklers are offered with a standard Model G5 cover plate, a Model G5 cover plate with a quick-response (QR) gasket, or a Model G5 cover plate with a standard-response (SR) gasket. Model G5 sprinklers with a gasketed cover plate are intended for use in dust free environments such as clean rooms.

Model G5 sprinklers must only be used with the Model G5 cover plate listed or approved with the sprinkler. Table A provides a summary of available Model G5 series sprinklers, along with Listing and Approval information for each sprinkler and cover plate combination.

Important! Reliable fire sprinklers must be handled, stored, and installed in accordance with the guidelines in Caution Sheet 310 and this bulletin. Failure to follow these instructions may result in unintended operation or nonoperation of the fire protection system.



Model G5 Cover Plate



Model G5 Cover Plate with QR Gasket



Model G5 Cover Plate with SR Gasket

Note: Gasket material is silicone rubber, available in white only.

Table A

Model	G5	Series	Sprir	ıkler	Summary

Model G5 Series Sprinkler Summary									
Sprinkler Model	K-Factor gpm/psi ^{1/2} (L/min/bar ^{1/2})	Cover Plate Model	Listings and Approvals	Sensitivity	Max. Working Pressure psi (bar)	Sprinkler Identification Number (SIN)			
		0.5	cULus	QR					
G5-28	2.8	G5	FM	SR	475 (40)	DA0444			
G5-20	(40)	G5 QR Gasket	cULus	QR	175 (12)	RA3411			
		G5 SR Gasket	cULus, FM	SR					
	4.0	G5	ol II uo	OB		RA3413			
G5-42	4.2 (60)	G5 QR Gasket	cULus	QR	175 (12)				
	(00)	G5 SR Gasket	cULus	SR					
			cULus	QR	250 (17)				
	5.6	G5	FM, LPCB, VdS, CE, UKCA	SR	175 (12)				
G5-56	(80)	G5 QR Gasket	cULus	QR	250 (17)	RA3415			
	, ,	, ,	, ,	, ,	OF OD O14	D. Cooket CULus	SR	250 (17)	
		G5 SR Gasket	FM	SR	175 (12)				
	F.C.	G 5	ol II uo	OB					
G5-56 300	5.6 G5 QR Gasket CULus (80)	COLUS	QR	300 (21)	RA4014				
	(60)	G5 SR Gasket	cULus	SR					
	8.0	G5	cULus	OB					
G5-80	(115) G5 QR Gasket COLUS	COLUS	QR	175 (12)	RA3412				
	(110)	G5 SR Gasket cULus	SR						
OF 90F	8.0	G5	ГМ	0.0	475 (40)	DA2417			
G5-80F	(115)	G5 SR Gasket	FM FM	SR	175 (12)	RA3417			

Model G5-28 Standard Coverage, Concealed Pendent Sprinkler

SIN RA3411

Technical Specifications

Style: Flat Concealed Pendent
Threads: 1/2" NPT or ISO 7-1 R1/2
Nominal K-Factor: 2.8 (40 metric)
Max. Working Pressure: 175 psi (12 bar)

Material Specifications
Fusible Link: Beryllium Nickel
Sprinkler Body: Brass Alloy
Levers: Bronze Alloy

Sealing washer: Nickel with PTFE Load Screw: Bronze Alloy Towers: Copper Alloy Pins: Stainless Steel

Deflector: Bronze Alloy **Cup:** Steel

Yoke: Brass Alloy

Temperature Ratings

Ordinary

165°F (74°C) (Sprinkler) [135°F (57°C) (Cover Plate)]

Intermediate

212°F (100°C) (Sprinkler) [165°F (74°C) (Cover Plate)]

Sensitivity

(See Table B)

Cover Plates

Model G5

Model G5 QR Gasket (cULus only)

Model G5 SR Gasket Cover Plate Finishes

(See Table I)

Sprinkler Wrench

Model W3 Model FC

Listings and Approvals

cULus Listed (Light Hazard only)

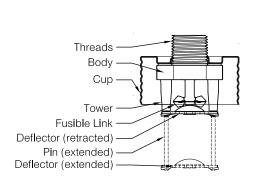
FM Approved

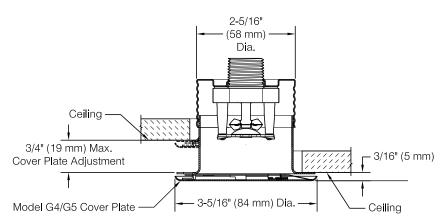




Model G5-28 Sprinkler Components and Dimensions

Figure 1





 Model G5-28 Sprinkler Sensitivity
 Table B

 Cover Plate Model
 CULus
 FM

 G5
 QR
 SR

 G5 QR Gasket
 QR
 -

 G5 SR Gasket
 SR
 SR

QR: Quick-response SR: Standard-response



Model G5-42 Standard Coverage, Concealed Pendent Sprinkler

Technical Specifications

Style: Flat Concealed Pendent Threads: 1/2" NPT or ISO 7-1 R1/2 Nominal K-Factor: 4.2 (60 metric) Max. Working Pressure: 175 psi (12 bar)

Material Specifications Fusible Link: Beryllium Nickel Sprinkler Body: Brass Alloy Levers: Bronze Alloy

Yoke: Brass Alloy Sealing washer: Nickel with PTFE Load Screw: Bronze Alloy Towers: Copper Alloy

Pins: Stainless Steel **Deflector:** Bronze Alloy

Cup: Steel

Temperature Ratings

Ordinary

165°F (74°C) (Sprinkler) [135°F (57°C) (Cover Plate)]

Intermediate

212°F (100°C) (Sprinkler) [165°F (74°C) (Cover Plate)]

Sensitivity

(See Table C)

Cover Plates

Model G5

Model G5 QR Gasket Model G5 SR Gasket

Cover Plate Finishes

(See Table I)

Sprinkler Wrench

Model W3 Model FC

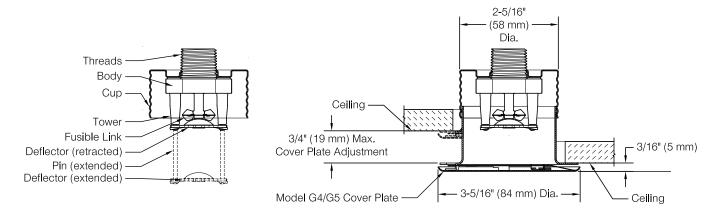
Listings and Approvals

cULus Listed (Light Hazard only)



Model G5-42 Sprinkler Components and Dimensions

Figure 2



Model G5-42 Sensitivity		Table C
Course Plate Madel	Listing or Approval Agency	
Cover Plate Model	cULus	
G5	QR	
G5 QR Gasket	QR	
G5 SR Gasket	SR	

QR: Quick-response SR: Standard-response



Model G5-56 Standard Coverage, Concealed Pendent Sprinkler

SIN RA3415

Technical Specifications

Style: Flat Concealed Pendent Threads: 1/2" NPT or ISO 7-1 R1/2 Nominal K-Factor: 5.6 (80 metric)

Max. Working Pressure: 175 psi (12 bar)

250 psi (17 bar) (cULus only)

Material Specifications

Fusible Link: Beryllium Nickel Sprinkler Body: Brass Alloy Levers: Bronze Alloy Yoke: Brass Alloy

Sealing washer: Nickel with PTFE

Load Screw: Bronze Alloy Towers: Copper Alloy Pins: Stainless Steel Deflector: Bronze Alloy

Cup: Steel

Temperature Ratings

Ordinary

165°F (74°C) (Sprinkler) [135°F (57°C) (Cover Plate)]

Intermediate

212°F (100°C) (Sprinkler) [165°F (74°C) (Cover Plate)]

Sensitivity

(See Table D)

Cover Plates

Model G5

Model G5 QR Gasket (cULus only) Model G5 SR Gasket (cULus and FM only)

Cover Plate Finishes

(See Table I)

Sprinkler Wrench

Model W3 Model FC

Listings and Approvals

cULus Listed (Light & Ordinary Hazard only)

FM Approved LPCB Approved VdS Approved [165°F (74°C) only]

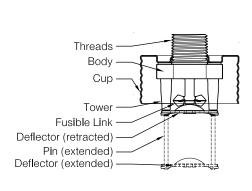
VdS Approved [165°F (74°C) only] CE Listed (2831-CPR-S2062) UKCA: 0832-UKCA-CPR-S5045

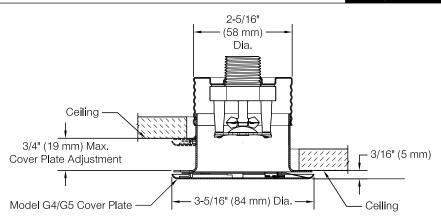




Model G5-56 Sprinkler Components and Dimensions

Figure 3





Model G5-56 Sensitivity

Table D

	Listing or Approval Agency			
Cover Plate Model	cULus	FM	LPCB, VdS, CE, UKCA	
G5	QR	SR	SR	
G5 QR Gasket	QR			
G5 SR Gasket	SR	SR		

QR: Quick-response SR: Standard-response

Model G5-56 300 Standard Coverage, Concealed Pendent Sprinkler

Technical Specifications

Style: Flat Concealed Pendent Threads: 1/2" NPT or ISO 7-1 R1/2 Nominal K-Factor: 5.6 (80 metric) Max. Working Pressure: 300 psi (21 bar)

Material Specifications
Fusible Link: Beryllium Nickel
Sprinkler Body: Brass Alloy
Levers: Bronze Alloy

Yoke: Brass Alloy

Sealing washer: Nickel with PTFE Load Screw: Bronze Alloy Towers: Copper Alloy Pins: Stainless Steel Deflector: Bronze Alloy

Cup: Steel

Temperature Ratings

Ordinary

165°F (74°C) (Sprinkler) [135°F (57°C) (Cover Plate)]

Intermediate

212°F (100°C) (Sprinkler) [165°F (74°C) (Cover Plate)]

Sensitivity

(See Table E)

Cover Plates

Model G5

Model G5 QR Gasket Model G5 SR Gasket

Cover Plate Finishes

(See Table I)

Sprinkler Wrench Model W3

Model FC

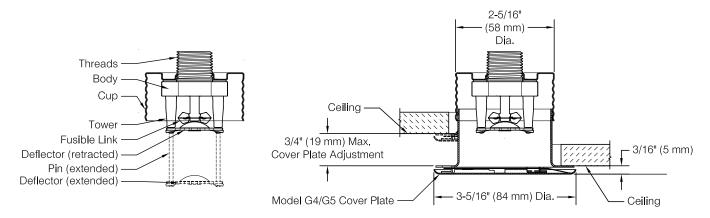
Listings and Approvals

cULus Listed (Light & Ordinary Hazard only)



Model G5-56 300 Sprinkler Components and Dimensions

Figure 4



Model G5-56 300 Sensitivity

Table E

0 814 14	Listing or Approval Agency		
Cover Plate Model	cULus		
G5	QR		
G5 QR Gasket	QR		
G5 SR Gasket	SR		

QR: Quick-response SR: Standard-response



Model G5-80 Standard Coverage, Concealed Pendent Sprinkler

Technical Specifications

Style: Flat Concealed Pendent Threads: 3/4" NPT or ISO 7-1 R3/4 Nominal K-Factor: 8.0 (115 metric) Max. Working Pressure: 175 psi (12 bar)

Material Specifications Fusible Link: Beryllium Nickel Sprinkler Body: Brass Alloy Levers: Bronze Alloy Yoke: Brass Alloy

Sealing washer: Nickel with PTFE Load Screw: Bronze Alloy **Towers:** Copper Alloy

Pins: Stainless Steel **Deflector:** Bronze Alloy

Cup: Steel

Temperature Ratings

Ordinary

165°F (74°C) (Sprinkler) [135°F (57°C) (Cover Plate)]

Intermediate

212°F (100°C) (Sprinkler) [165°F (74°C) (Cover Plate)]

Sensitivity

(See Table F)

Cover Plates

Model G5

Model G5 QR Gasket Model G5 SR Gasket

Cover Plate Finishes

(See Table I)

Sprinkler Wrench Model W3

Model FC

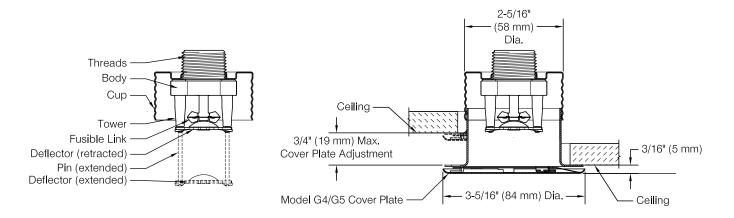
Listings and Approvals

cULus Listed (Light & Ordinary Hazard only)



Model G5-80 Sprinkler Components and Dimensions

Figure 5



Model G5-80 Sensitivity		Table F
Occurs Plata Madal	Listing or Approval Agency	
Cover Plate Model	cULus	
G5	QR	
G5 QR Gasket	QR	
G5 SR Gasket	SR	

QR: Quick-response SR: Standard-response

Model G5-80F Standard Coverage, Concealed Pendent Sprinkler

Technical Specifications

Style: Flat Concealed Pendent Threads: 3/4" NPT or ISO 7-1 R3/4 Nominal K-Factor: 8.0 (115 metric) Max. Working Pressure: 175 psi (12 bar)

Material Specifications Fusible Link: Beryllium Nickel Sprinkler Body: Brass Alloy Levers: Bronze Alloy Yoke: Brass Alloy

Sealing washer: Nickel with PTFE Load Screw: Bronze Alloy Towers: Copper Alloy

Pins: Stainless Steel **Deflector:** Stainless Steel

Cup: Steel

Temperature Ratings

Ordinary

165°F (74°C) (Sprinkler) [135°F (57°C) (Cover Plate)]

Intermediate

212°F (100°C) (Sprinkler) [165°F (74°C) (Cover Plate)]

Sensitivity

Standard Response

Cover Plates

Model G5

Model G5 SR Gasket

Cover Plate Finishes

(See Table I)

Sprinkler Wrench

Model W3 Model FC

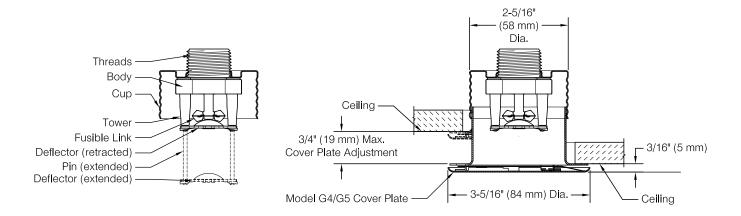
Listings and Approvals

FM Approved



Model G5-80F Sprinkler Components and Dimensions

Figure 6



Model G5-80F Sensitivity			
	Listing or Approval Agency		
Cover Plate Model	FM		
G5	SR		
G5SR Gasket	SR		

SR: Standard-response



Installation Dimensions and Cover Plate Information						Table H
Cover Plate Model	Cover Plate Diameter Inch (mm)	Recommended Hole Diameter in Ceiling Inch (mm)	Cover Plate Adjustment Inch (mm)	Min. to Max. Face of Fitting to Ceiling ⁽¹⁾ Inch (mm)	Min. to Max. Dropped Deflector Distance below Ceiling Inch (mm)	Cover Plate Temperature Rating °F (°C)
G5	3- ^{5/} 16 (84)					135°F ⁽³⁾
G5 QR Gasket ⁽²⁾	3- ¹¹ / ₁₆ (94)	2-5/8	3/4	1-1/2 to 2-1/4	¹ / ₄ to 1	(57°C) or
G5 SR Gasket ⁽²⁾	4 (101 mm)	(67)	(19)	(38 to 57)	(6 to 25)	165°F ⁽⁴⁾ (74°C)

Notes:

- Face of fitting to ceiling dimensions are based on nominal thread make up. Verify dimensions based on fitting and thread sealing method
 prior to installation. A 1/2" x 1/2" brass nipple extension (Reliable P/N 6999991900) is available to assist with replacement of Reliable Model
 G4A sprinklers.
- Model G5 QR Gasket and Model G5 SR Gasket cover plates are sold as assembled units including both the cover plate and gasket. <u>Model G5 QR Gasket and Model G5 SR Gasket cover plates and gaskets are not interchangeable.</u>
- 3. For use with 165°F (74°C) temperature rated sprinklers where the Maximum Ceiling Temperature does not exceed 100°F (38°C).
- 4. For use with 212°F (100°C) temperature rated sprinklers where the Maximum Ceiling Temperature does not exceed 150°F (66°C).

Cover Plate Finishes ⁽¹⁾⁽²⁾	Table I		
Standard Finishes	Special Application Finishes		
White Paint	Off-White Paint		
Chrome	Black Paint		
	Custom Color Paint (Specify)(3)		
	Raw Brass (Lacquered)		
	Bright Brass		
	Finished Bronze		
	Satin Chrome		
	Stainless Steel Clad ⁽⁴⁾		
	Custom Printed		

Notes:

- Paint or any other coating applied over the factory finish will void all approvals and warranties.
- 2. Cover plates do not carry corrosion resistant listings or approvals.
- 3. Custom color paint is semi-gloss unless specified otherwise.
- Stainless steel clad cover plates are Type 316 Stainless Steel on the finished side and C102 Copper Alloy on the back side.

Application

Model G5 series sprinklers are standard coverage, flat plate concealed pendent sprinklers. The sprinklers are intended for use in accordance with NFPA 13 and FM Global Property Loss Prevention Data Sheets, as well as the requirements of the applicable approval agencies.

Model G5 series sprinklers are available as either Quick-response (QR) or Standard-response (SR) depending on the approval agency and cover plate selected.

Model G5 series sprinklers use Model G5 flat cover plates. Model G5 QR Gasket and G5 SR Gasket cover plates are available to limit air and dust movement through the ceiling.

Listing & Approval Agencies

Individual Model G5 series sprinkler may be listed or approved by the following agencies:

- Underwriters Laboratories, Inc. and UL Canada (cULus) Listing Category: Sprinklers, Automatic and Open Guide Number: VNIV
- FM Approvals (FM)
- Loss Prevention Certification Board (LPCB)
- VdS Schadenverhütung GmbH (VdS)
- EC-Certificate of Conformity 0832-CPD-2062 (CE)
- UKCA EN12259-1: 1999 +A3:2006

See Table A and the individual sprinkler data sheets in this Bulletin for listings and approvals applicable to each sprinkler.

Installation

Model G5 series sprinklers are intended to be installed in accordance with NFPA 13, FM Global Property Loss Prevention Data Sheets, and the requirements of applicable authorities having jurisdiction. Model G5 series sprinklers must not be installed in ceilings with positive pressure in the space above. Ensure that the 4 slots in the cup are open and unobstructed following installation.

Model G5 series sprinklers are shipped with a wrench-able protective cap that should remain on the sprinkler until the sprinkler system is placed in service following construction.

Model G5 series sprinklers can be installed without removing the wrench-able protective cap using the Model W3 wrench. Alternatively, Model G5 series sprinklers can be installed using the Model FC wrench by temporarily removing the protective cap during installation of the sprinkler. The use of any other wrench to installed Model G5 series sprinklers is not permitted and may damage the sprinkler.



Wrench

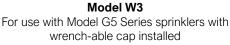






Model FC
For use with Model G5 Series sprinklers
without wrench-able cap installed









Fully insert the Model W3 wrench over the cap until it reaches the bottom of the cup, or the Model FC wrench over the sprinkler until the wrench engages the body. Do not wrench any other part of the sprinkler/cup assembly. The Model W3 and FC wrenches are designed to be turned with a standard 1/2" square drive. Tighten the sprinkler into the fitting after applying a PTFE based thread sealant to the sprinkler's threads. Recommended installation torque is specified in Table J.

Installation Torque		Table J		
Sprinkler Threads	Recommended Installation Torque (min. – max.)			
	ft.lb	N·m		
1/2" NPT or ISO7-1R1/2	8-18	11-24		
3/4" NPT or ISO7-1R3/4	14-20	19-27		

Do not exceed the maximum recommended torque. Exceeding the maximum recommended torque may cause leakage or impairment of the sprinkler. Use care when inserting or removing the wrench from the sprinkler to avoid damage to the sprinkler.

Install the cover plate by hand, pushing and then turning the cover in the clockwise direction until it is tight against the ceiling. For Model G5 QR Gasket and Model G5 SR Gasket cover plates, the gasket should be attached to the flange of the cover plate skirt only. Do not glue the gasket in place or allow the gasket to overlap both the cover plate and the flange of the skirt.

Maintenance

Reliable Model G5 series sprinkler should be inspected and the sprinkler system maintained in accordance with NFPA 25, as well as the requirements of any Authorities Having Jurisdiction.

Prior to installation, sprinklers should remain in the original cartons and packaging until used. This will minimize the potential for damage to sprinklers that could cause improper operation or nonoperation.

Do not clean sprinklers with soap and water, ammonia liquid or any other cleaning fluids. Remove dust by gentle vacuuming without touching the sprinkler.

Replace any sprinkler or cover plate which has been painted (other than factory applied). Properly installed Model G5 cover plates will have an air gap that is required for proper operation, do not seal the gap or paint the cover plates. Model G5 series sprinklers have holes in the cup that must remain unobstructed.

Replace any sprinkler which has been damaged. A stock of spare sprinklers should be maintained to allow quick re-placement of damaged or operated sprinklers. Failure to properly maintain sprinklers may result in inadvertent operation or non-operation during a fire event.

Guarantee

For the Reliable Automatic Sprinkler Co., Inc. guarantee, terms, and conditions, visit www.reliablesprinkler.com.

Patents

Model G5 series sprinklers may be covered by one or more of the following patents:

U.S. Patent 6,554,077, U.S. Patent 7,275,603, U.S. Patent 8,776,903, U.S. Patent 9,248,327

Ordering Information

Specify the following when ordering.

Sprinkler

- Model [G5-28] [G5-42] [G5-56] [G5-56 300] [G5-80] [G5-80F]
- Temperature Rating [165°F (74°C)] [212°F (100°C)]
- Threads [NPT or ISO 7-1]

Cover Plate

- Model [G5, G5 QR Gasket, G5 SR Gasket]
- Finish (See Table I)

Sprinkler Wrench

- Model W3
- Model FC